# BACKLIT TABLE THROW FULL COLOR FRONT 6FT

TABLE THROWS

PRODUCT CODE: OC-BLTTHRW6G









## PRODUCT DESCRIPTION

New Backlit Table Throws are now available! Light up your front panel custom graphic that is made to fit 6ft. tables. This throw is finished 4-sided - which completely covers the front, back and sides of the table. Our Backlit Table Throws fit tapered and taut around the table and secures under its legs with sewn in rubber feet at each corner.

DISPLAY DIMENSION	72" W x 29" H x 23.5" D
GRAPHIC DIMENSIONS	76.5" W x 31.25" H

### **GRAPHIC MATERIAL**

Dye-Sub Backlit Fabric (Front) / Black Stretch Fabric (Top, Back, and Sides)

### GRAPHIC FINISHING

Dye-Sub Printing (Front Panel)

## DISPLAY CONSTRUCTION

Edges Sewn

## LIGHT SPECIFICATION

Qty.2 - 20w LED Strips - 10 LED lights per strip / 2w each

### COMPATIBLE TABLE SIZE

6ft Table: 72" L x 24" W x 29" H

## SHIPPING WEIGHTS & DIMENSIONS

Shipping Weight 8 lbs

Shipping Dimensions 40" L x 8" W x 8" H

## **GRAPHIC TURN AROUND TIME**

2 business day after proof approval

AVAILABILITY CA





# BACKLIT TABLE THROW FULL COLOR FRONT 8FT

**TABLE THROWS** 

PRODUCT CODE: OC-BLTTHRW8G









## PRODUCT DESCRIPTION

New Backlit Table Throws are now available! Light up your front panel custom graphic that is made to fit 8ft. tables. This throw is finished 4-sided - which completely covers the front, back and sides of the table. Our Backlit Table Throws fit tapered and taut around the table and secures under its legs with sewn-in rubber feet at each corner.

DISPLAY DIMENSION	96" W x 29" H x 23.5" D
GRAPHIC DIMENSIONS	100" W x 32.5" H

### GRAPHIC MATERIAL

Dye-Sub Backlit Fabric (Front) / Black Stretch Fabric (Top, Back, and Sides)

### **GRAPHIC FINISHING**

Dye-Sub Printing (Front Panel)

## DISPLAY CONSTRUCTION

Edges Sewn

## LIGHT SPECIFICATION

Qty.2 - 20w LED Strips - 10 LED lights per strip / 2w each

### COMPATIBLE TABLE SIZE

8ft Table: 96" L x 24" W x 29" H

## SHIPPING WEIGHTS & DIMENSIONS

Shipping Weight 9 lbs

Shipping Dimensions 40" L x 8" W x 8" H

## **GRAPHIC TURN AROUND TIME**

2 business day after proof approval

AVAILABILITY CA









Qty.1 - Nylon Carry Bag



Qty.2 - 20w LED Strips



Qty.1 - 6' DC Cable



Qty.1 - UL Power Plug



Qty.1 - AC Transformer




Qty.1 - 4 Sided Graphic w/ Full Color Front Side



Remove all contents from carrying case.



Separate and apply each LED strip to the legs of the table - on opposite sides (one at each end).




Slide adjustable clamp over vertical legs (towards the front graphic).






Connect AC cable (black) to DC cable (white).



Connect DC cable (white) to LED strip.



Drape throw over table. Slip corner feet under each table leg to secure and keep throw taut. Connect power plug to wall to turn LED strips on.

